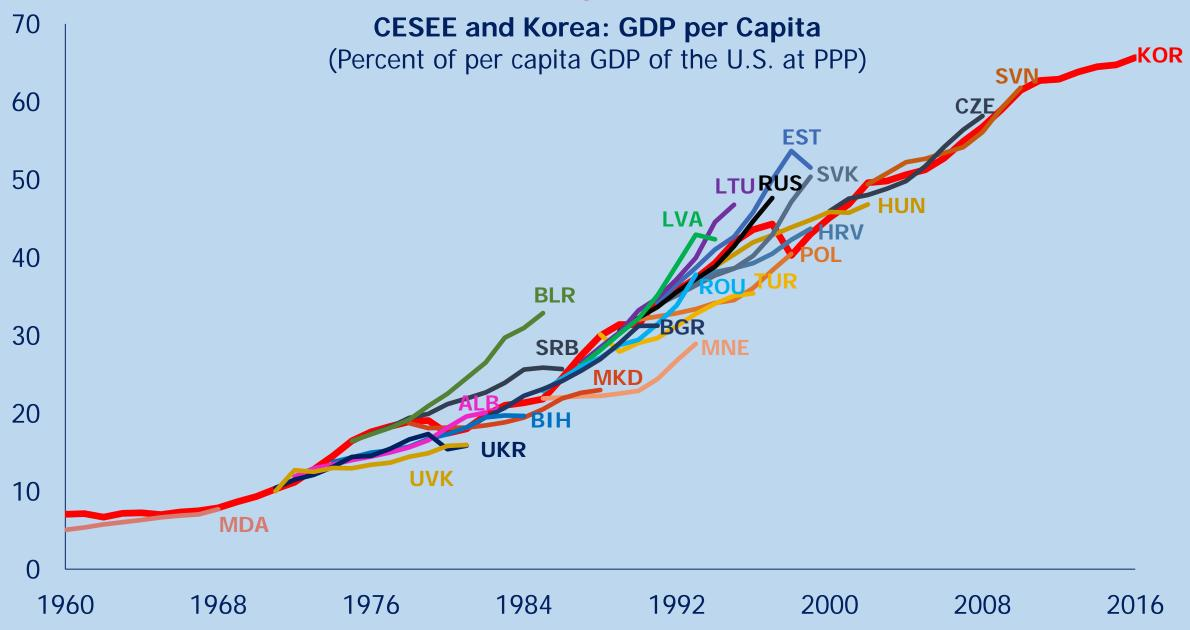
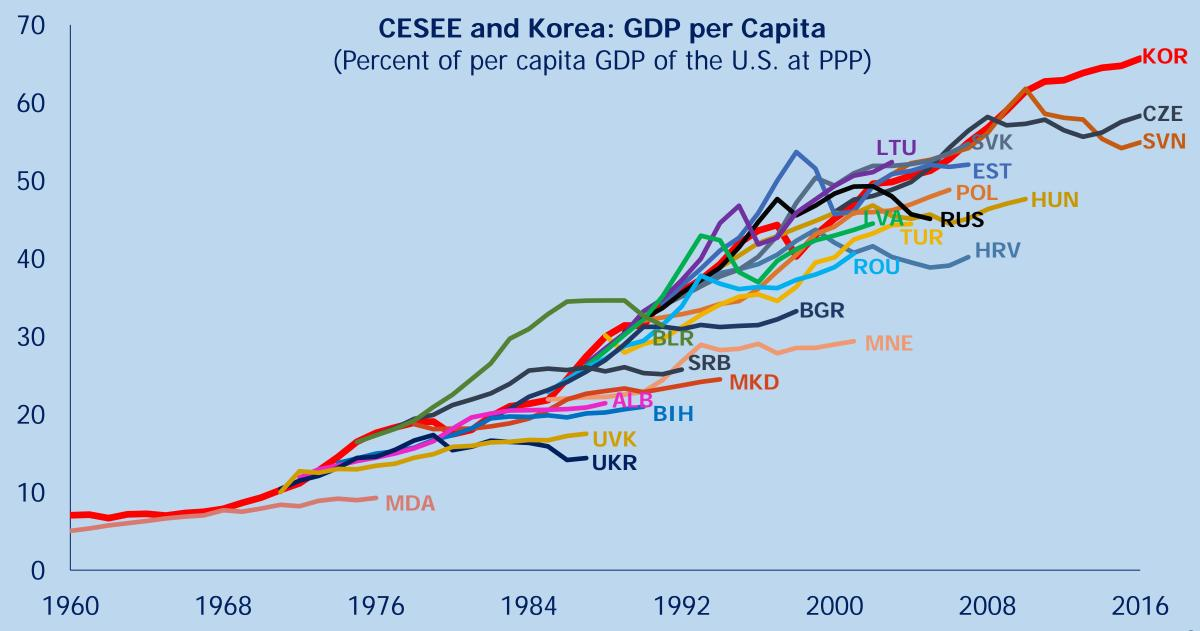


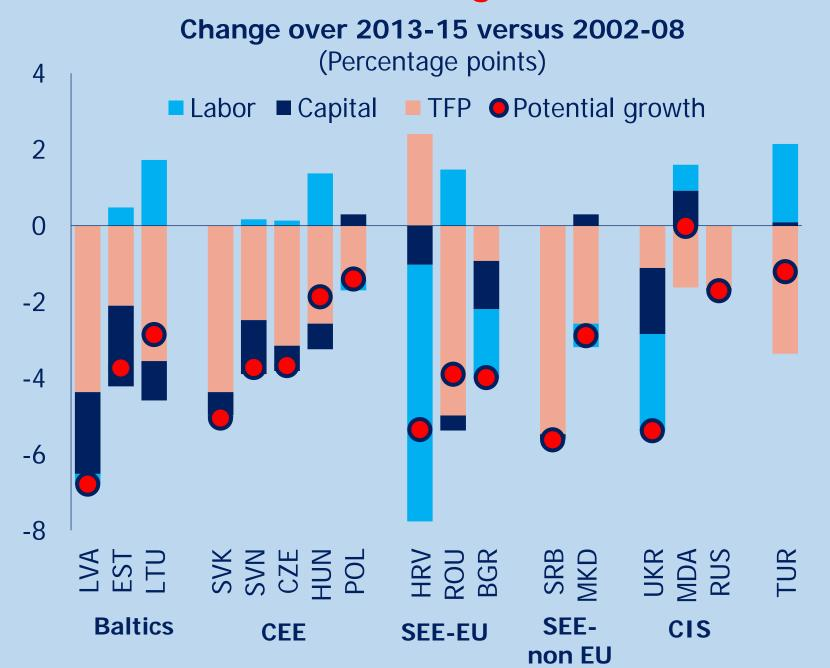
The fast pace of convergence before crisis ...



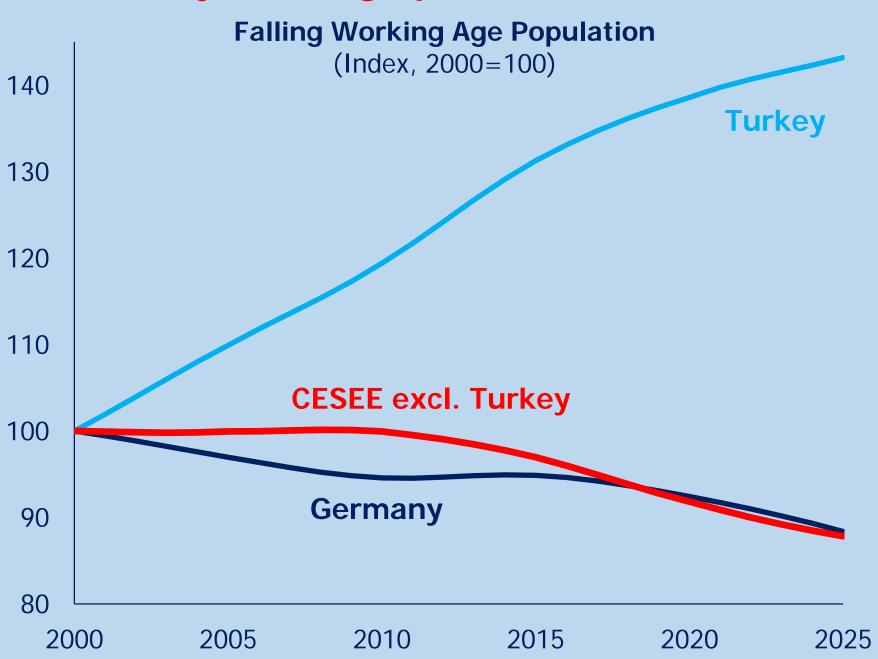
... leveled off since 2009



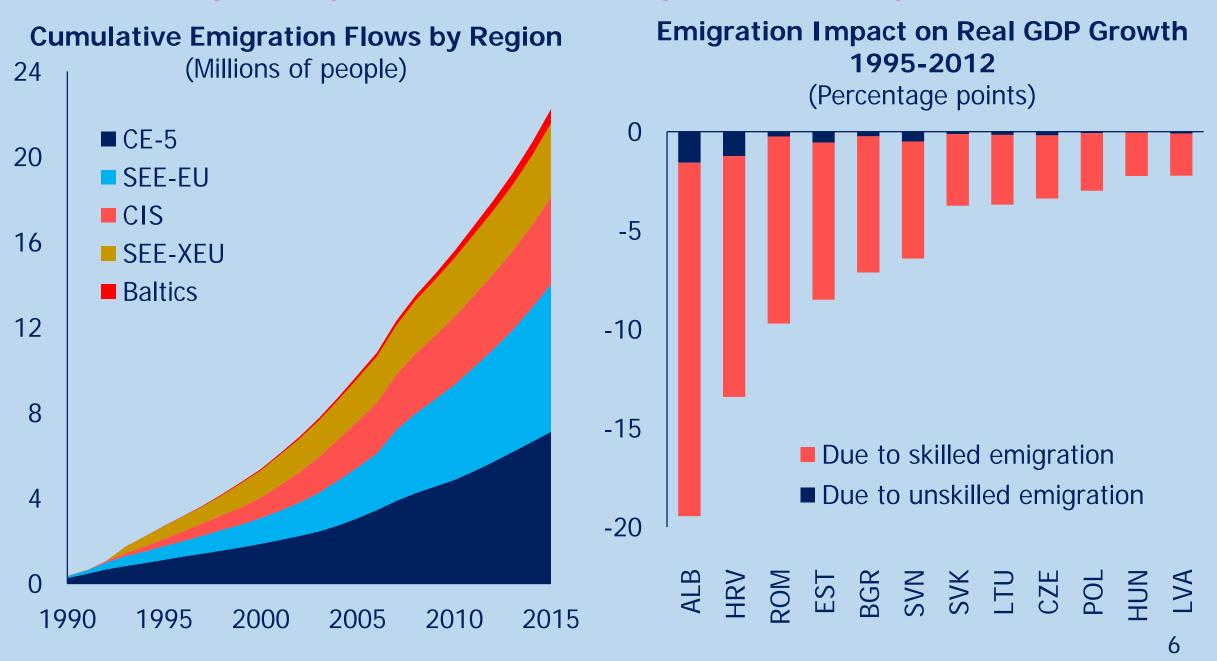
Lower TFP behind the growth slowdown



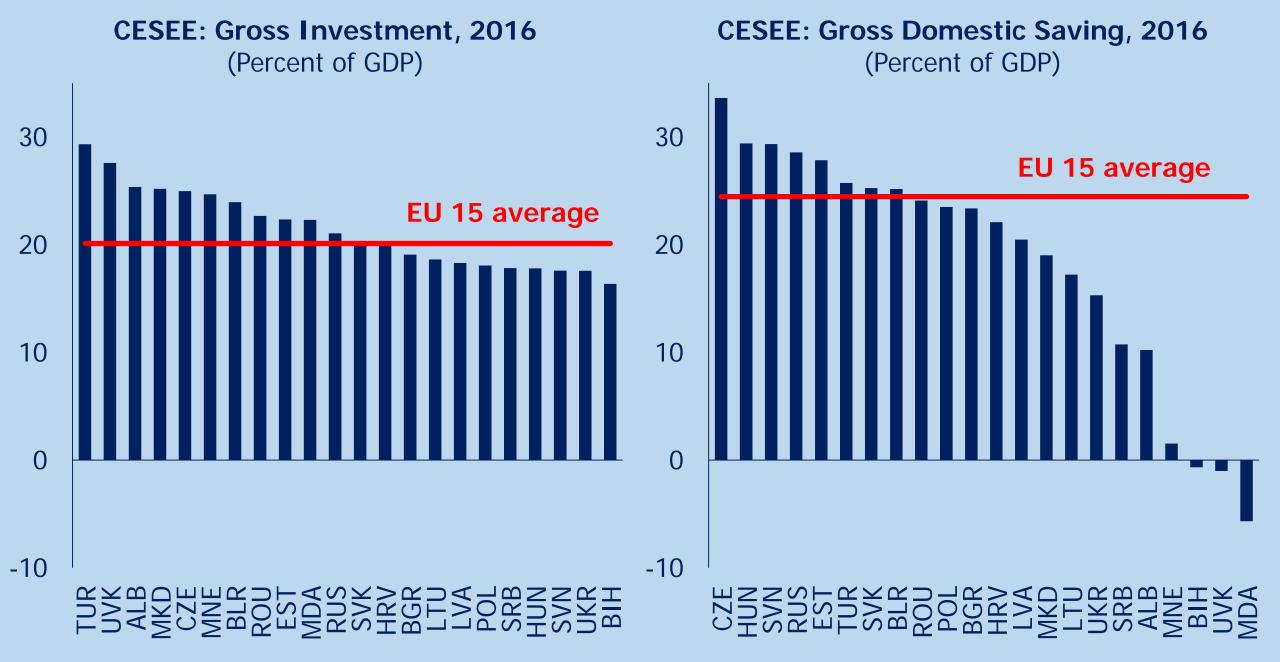
Major demographic headwinds ahead



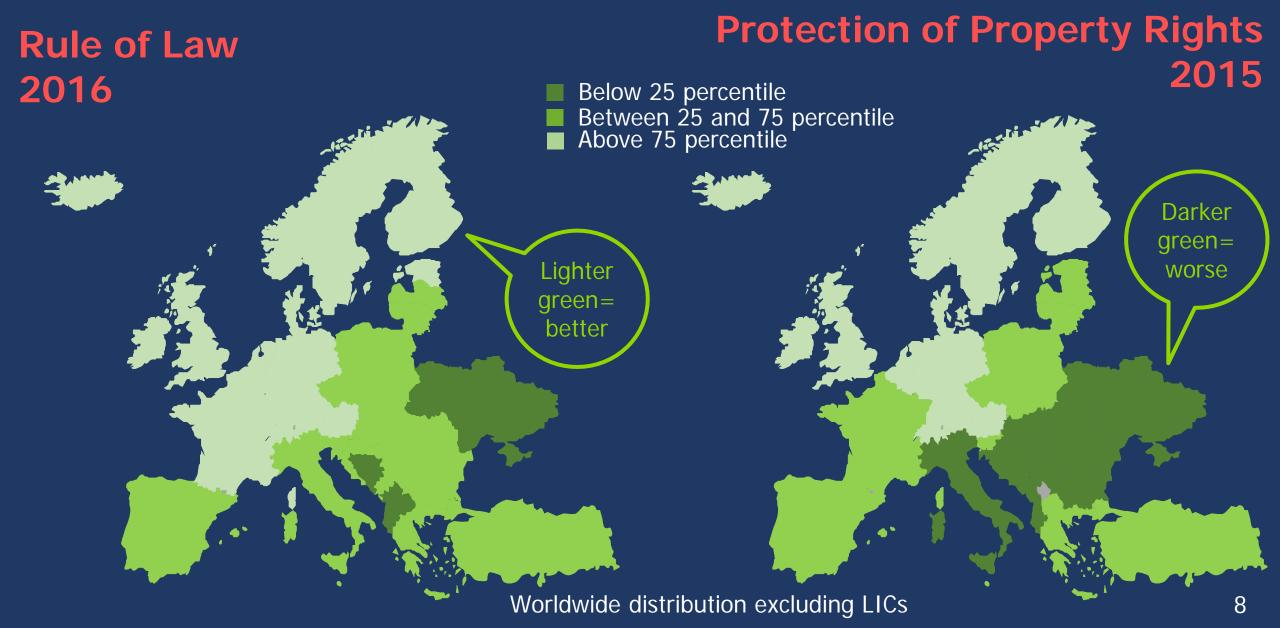
Large emigration from the region impacts growth



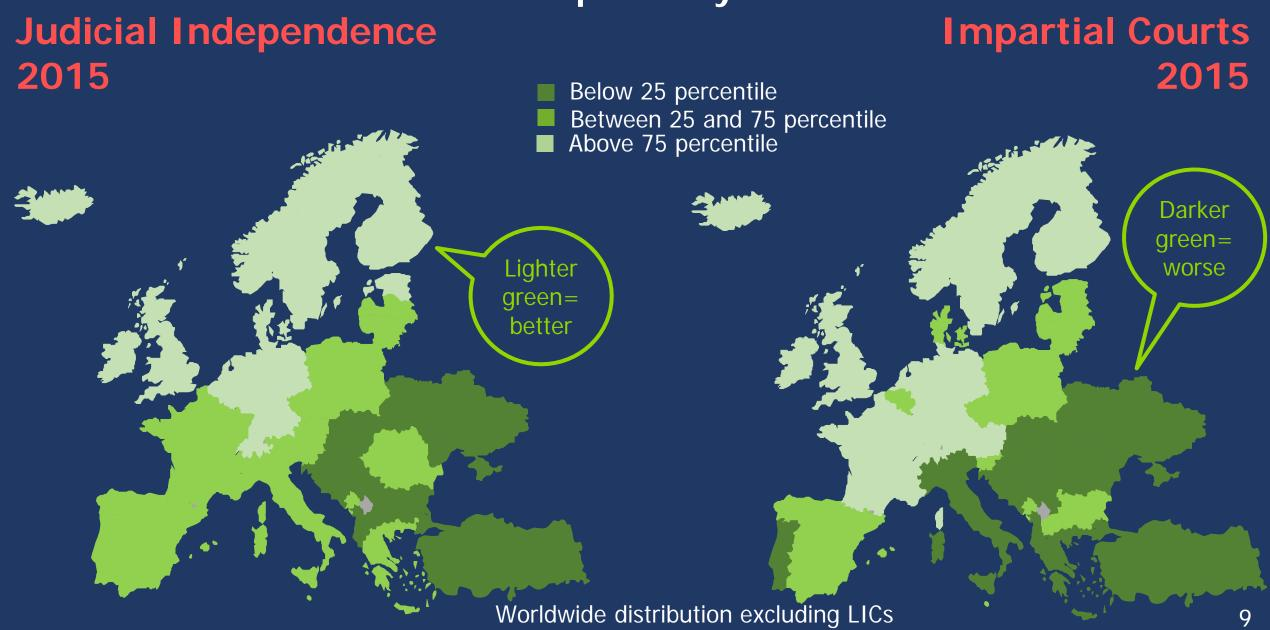
Low domestic savings and insufficient investment



Rule of law challenges for many European countries. A lot of progress in CESEE countries but remaining gaps



Room for improvement especially in judicial independence and impartiality



CESEE's judiciary efficiency good but challenges in perceived independence

Resolution Rate: Insolvency Cases, 2014 1/ Perceived Independence of Courts, 2017 2/ 250 ■ Min-max range 100 ■ Min-Max range Mean Average Coefficient of variation 200 80 150 60 100 40 50 20 0 0 **EU15 CESEE EU CESEE non-EU EU15 CESEE EU**

^{1/} Values higher that 100 indicate that more cases are resolved than received, and suggest higher efficiency.
2/ Percent of responders that ranked independence of courts in their country fairly or very good.

CASE STUDIES:

BOSNIA AND HERZEGOVINA

CROATIA

ESTONIA

POLAND

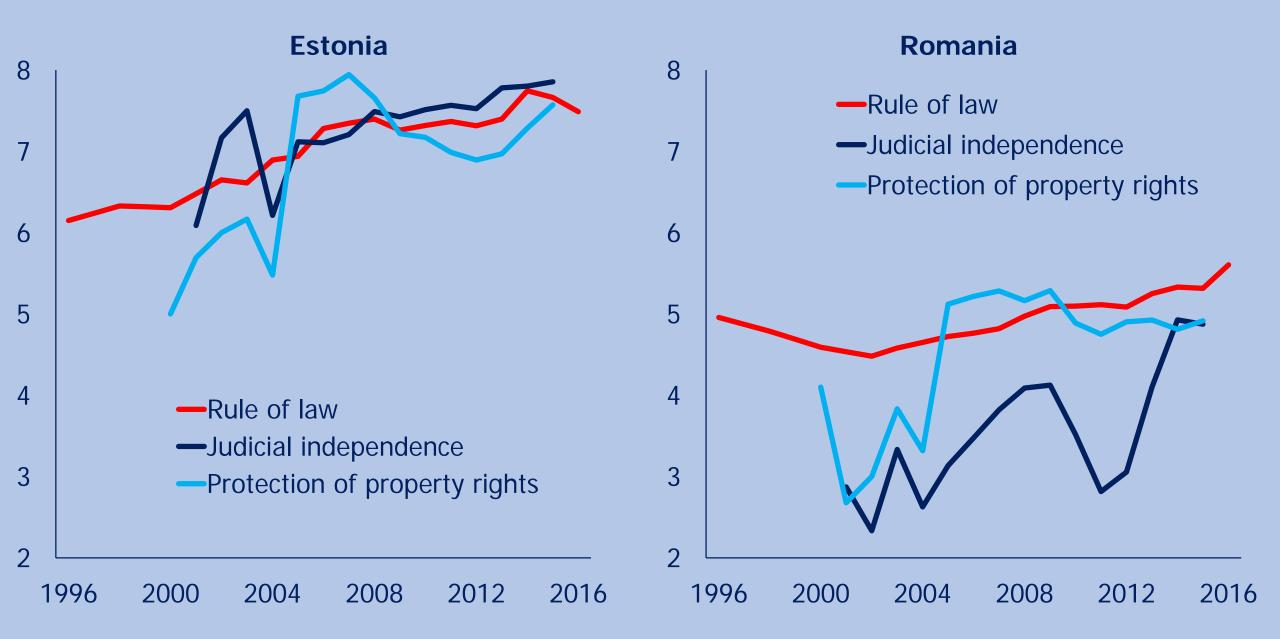
ROMANIA

SERBIA

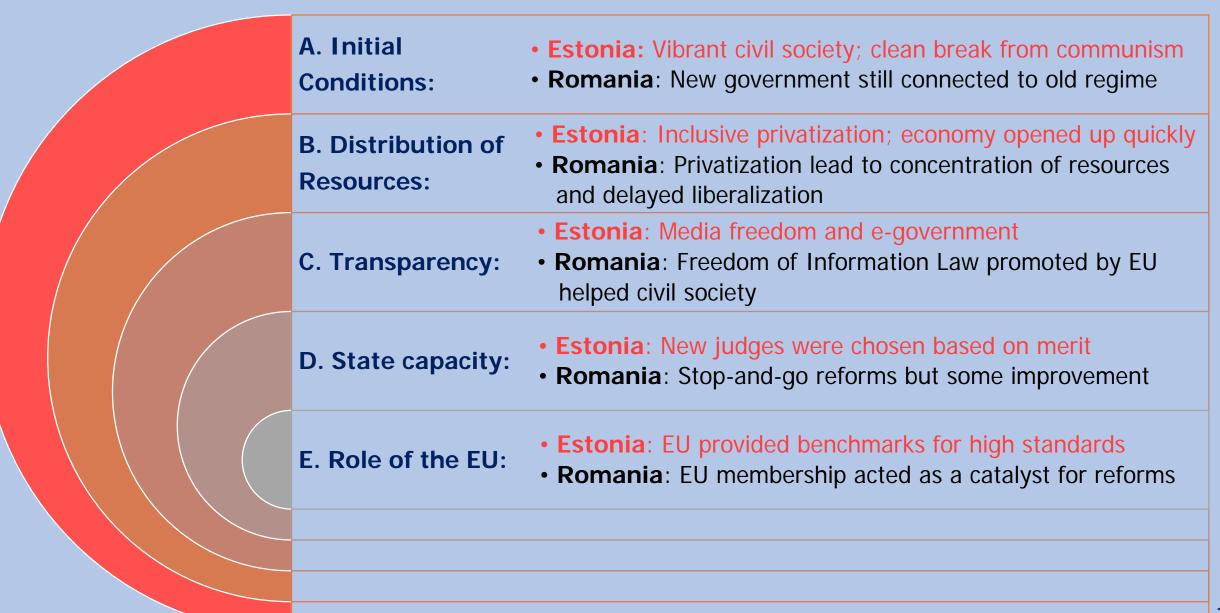


Factors Facilitating Reform

(Index = 0 to 10, 0=worst, 10=best)



Comparison of factors facilitating reform



Key messages

- Strengthening institutions a priority for next generation of reforms
- Some countries successfully reformed, though reversals also occurred
- Distributional factors key to successful judicial reforms; privatization and opening up had notable effects
- Strengthened transparency and accountability conducive to improvements in judicial effectiveness
- The quality of the public administration was another critical factor
- The EU was a strong external anchor but sustainability of reforms appears to depend manly on domestic factors

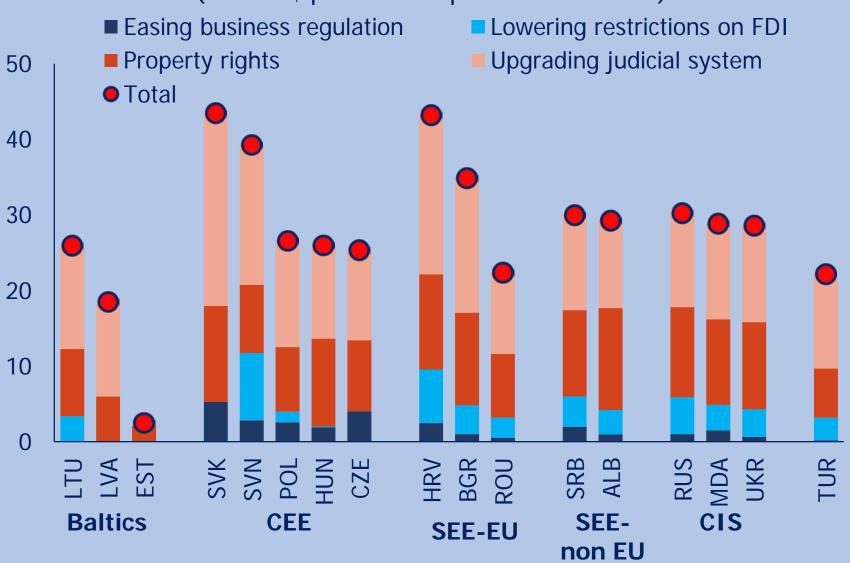
ADDITIONAL SLIDES



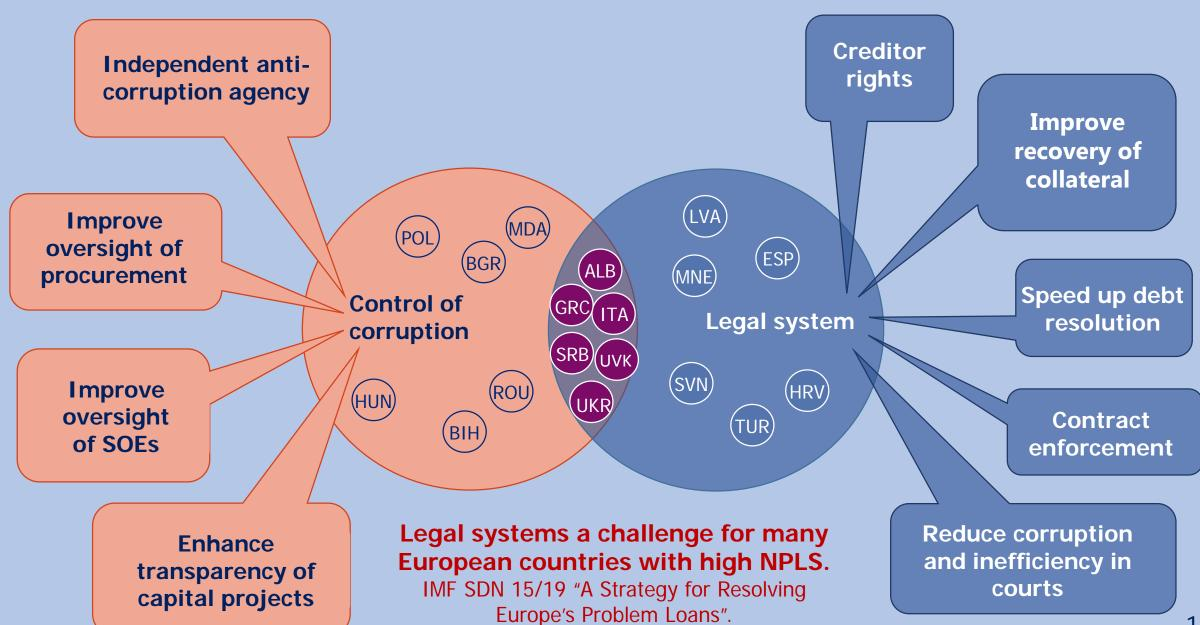
Upgrading institutions key for moving to a higher growth path

CESEE: Estimated Efficiency Gains from Institutional Reforms

(Percent; potential improvement in TFP)

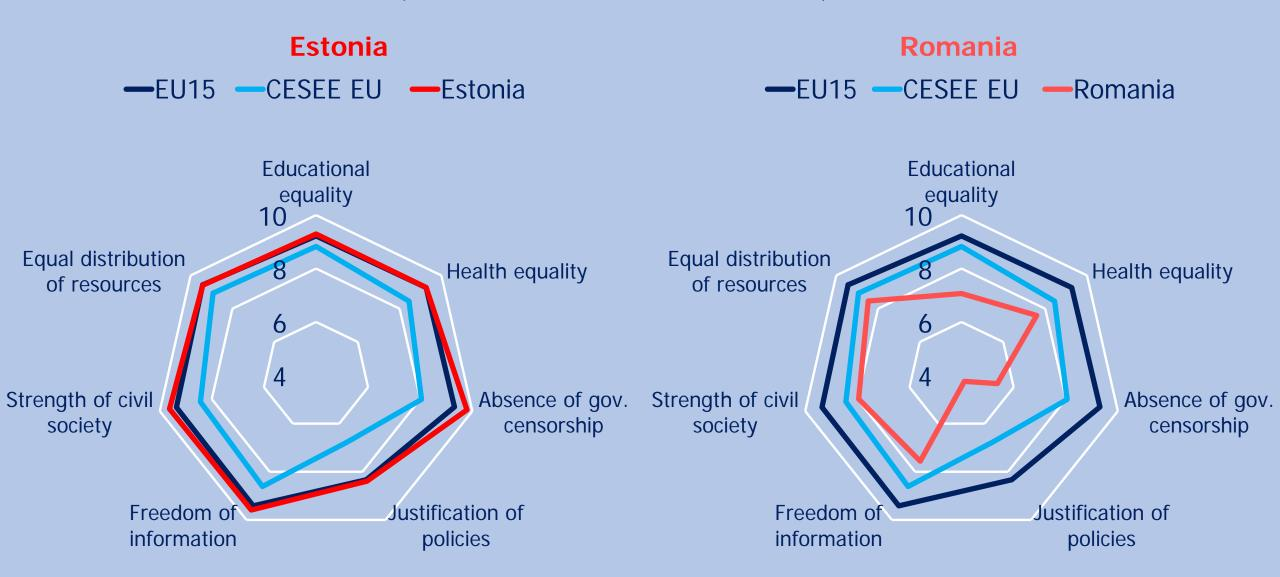


The Fund's Recommendations on Governance and Institutions



Factors Facilitating Reform, 1993

(Index = 0 to 10, 0=worst, 10=best)



CROSS-COUNTRY EVIDENCE

Conditional Correlations

Factors Affecting Institutional Quality

| | Judicial independence | | | Protection of property rights | | |
|--|-----------------------|---------------------|----------------------|-------------------------------|----------------------|----------------------|
| Equal distribution of resources | 2.225** | 3.141** | 1.747* | 0.143 (0.846) | 1.698* | -0.405 (0.815) |
| Freedom of the press | (1.076) 0.00968 | (1.283) 0.0484** | (1.033) 0.0425*** | 0.0114*** | (0.991) 0.0708*** | (0.815) 0.0545*** |
| Treedom of the press | (0.00625) | (0.0235) | (0.0140) | (0.00443) | (0.0167) | (0.0140) |
| Impartial public adminitration | 0.875*** | 0.865*** | 1.251*** | 0.507*** | 0.462*** | 1.008*** |
| | (0.224) | (0.232) | (0.248) | (0.171) | (0.179) | (0.166) |
| Lower barriers to trade | 0.194*** | 0.183** | 0.196*** | 0.573*** | 0.561*** | 0.576*** |
| | (0.0715) | (0.0722) | (0.0737) | (0.0972) | (0.0975) | (0.103) |
| Institutional quality of trading partners | 0.396*** | 0.356*** | 0.356*** | 0.109 | 0.0284 | 0.0518 |
| . , , , , | (0.131) | (0.131) | (0.129) | (0.106) | (0.111) | (0.103) |
| Old age dependency ratio | -0.0685** | -0.0648** | -0.0676** | -0.0469*** | -0.0458** | -0.0479*** |
| | (0.0291) | (0.0295) | (0.0289) | (0.0178) | (0.0179) | (0.0180) |
| Control of corruption in politics | 0.425*** | 0.407*** | 0.416*** | 0.349*** | 0.303*** | 0.300*** |
| | (0.114) | (0.113) | (0.114) | (0.107) | (0.107) | (0.0998) |
| GDP per capita, constant PPP | 0.578** | 0.599** | 0.529** | 0.840*** | 0.920*** | 0.799*** |
| | (0.244) | (0.244) | (0.246) | (0.190) | (0.181) | (0.181) |
| Freedom of the press x Equal distribution of re | - | -0.0612* | - | - | -0.0965*** | - |
| | - | (0.0342) | - | - | (0.0342) | - |
| Freedom of the press x Impartial public adminit | - | - | -0.0150*** | - | - | -0.0203*** |
| | - | - | (0.00577) | - | - | (0.00616) |
| Constant | -8.770*** | -9.316*** | -8.768*** | -9.853*** | -9.316*** | -9.961*** |
| | (1.770) | (1.811) | (1.814) | (1.313) | (1.811) | (1.249) |
| | | | | | | |
| Observations | 204 | 204 | 204 | 204 | 204 | 204 |
| Number of id | 75 | 75 | 75 | 75 | 75 | 75 |
| Time effect Robust standard errors in parentheses | Yes | Yes | Yes | Yes | Yes | Yes |

Robust standard errors in parentheses *** p<0.01, ** p<0.05, * p<0.1